International Journal of Scientific Research and Engineering Development--- Volume 6 Issue 3, May-June 2023

Available at www.ijsred.com

RESEARCH ARTICLE

OPEN ACCESS

MEMS ACCELEROMETER FOR DOMESTIC APPLIANCES

¹Dr.Bommidi Sridhar AssociateProfessor Electronics and Communications Engineering Sphoorthy Engineering College *(JNTUH)* Hyderabad, India_ <u>drbommidisridhar@gmail.c</u> <u>om</u>

²Patnam Swapna Electronics and Communications Engineering Sphoorthy Engineering College *(JNTUH)* Hyderabad, India -<u>swapna.patnam10gma</u>il.com ³Ankita Prajapati Electronics and Communications Engineering Sphoorthy Engineering College *(JNTUH)* Hyderabad,India <u>19n81a04c8ankita@gmail.com</u>

⁴Guduru Naga Lakkshhmi

Electronics and Communications Engineering

Sphoorthy Engineering College

(JNTUH)

Hyderabad, India

lakkshhmireddy@gmail.com

⁵Keerthi Harika Electronics and Communications Engineering Sphoorthy Engineering College *(JNTUH)* Hyderabad, India chikkiharika123@gmail.com

I. INTRODUCTION

Abstract-This project has been developed to design a system that facilitates a user to securely control multiple home appliances using hand gestures. The project uses MEMS accelerometer sensor to read hand gestures and provides an analog input signal to Arduino Uno microcontroller. The hand gesture movement thus recorded controls the circuit to turn it on or off. The micro-controller processes the input data from the sensor and makes use of a Relay driver to control the on/off operation of the home appliances. The system communicates with the appliances using RF technology within the range of 3Hz to 300GHz. MEMS technology mainly deals with the devices which involve motion of the object. Accelerometer detects the motion in three directions (x, y,z). Accelerometer is an electromechanical device that measures the force of acceleration due to gravity. This project helps many disabled, visualized, challenged and semi-paralyzed persons to control the appliances from far distances. Gesture recognition is technology that uses sensors to read and interpret hand movements as commands.Traditional home automation systems are not cost effective and they are not suitable for aging populations and disabled persons.

Keywords—Accelerometer, Arduino UNO, Wi-Fi communication, Sensors.

AMicroelectromechanical Systems (MEMS) is the technology of small devices that in general form to be defined as miniaturized mechanical and Electro-mechanical elements that are made using the techniques of micro fabrication. MEMS are made up of components between 1 to 100 micrometers (20 millionths of a meter) to a millimeter (I.e. 0.02 to 1.0 mm).Micro Electro mechanical systems (MEMS) refer to a collection of micro sensors and actuator that can sense its environment through measuring mechanical ,thermal ,biological, chemical, optical, and magnetic phenomena. The electronics then process the information derived from the sensors and through the decision making capability direct the actuators to respond by moving, positioning, regulating, Pumping and filtering thereby controlling the environment for some desired outcome or purpose.

The system may also need micro power supply, micro relay, and micro-signal processing units. Micro components make the system faster, more reliable, cheaper and capable of incorporating more complex functions.MEMS are not about any one application or device, nor are they defined by a single fabrication approach that conveys the advantages of miniaturization, multiple components, and microelectronics to the design and construction of integrated electromechanical systems; they are also a new paradigm for designing mechanical device and systems. Embedded systems are a system which performs a specific or a pre-defined task. It is the combination of hardware and software. It is nothing but a computer inside a product. It is a programmable hardware

Available at <u>www.ijsred.com</u>

design nothing but an electronic chip. A general-purpose definition of embedded systems is that they are devices used to control, monitor or assist the operation of equipment, machinery or plant. "Embedded" reflects the fact that they are an integral part of the system.

In many cases their embedded may be such that their presence is far from obvious to the casual observer and even the equipment for some time before being able to conclude that an embedded control system was involved in its functioning. At the other extreme a general-purpose computer may be used to control the operation of a large complex processing plant, and its presence will be obvious. All embedded systems are or include computers or microprocessors. Some of these computers are however very simple systems as compared with a personal computer.

II. RELATEDWORK

The fundamental point of this work presents an alternative and enhanced approach to control home appliances with hand gestures. Here we are developing an automation prototype module for the household purpose. This project can also help the disabled people for easy remote access and control of the appliances.

III. METHODOLOGY

Oursystem's suggested approachistomakeapersonasautonomous as possible to assist them adjust to life withparalysis. We see a difficulty with the size and cost of theequipment that are being built for this kind of technology. They seem to be restricted to hospital usage and not used atthepatient'shomeorattheirconvenience.

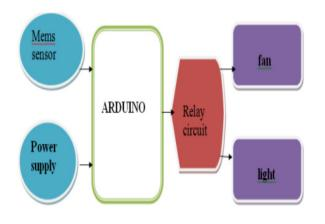


Figure1:BlockDiagram

A. Arduino Uno Board

Oneofthemostpopularmicrocontrollersinusetodayisthe Arduino UNO. It is really handy, simple to handle, andutilize.Thismicrocontroller'scodingisfairlystraightforward. Duetoflashmemorytechnology,thismicrocontroller's programmer is regarded as unstable. Thismicrocontrollerhasabroadvarietyofuses,includingindustria lautomation,remotesensing,householdappliances,andsecurity. Thismicrocontrollerhasthecapacity to connect to the internet and function both as aclientandaserver.

B. 16x2 LCDDISPLAY

An electronic display module called an LCD (LiquidCrystalDisplay)screenhas severaluses.A 16x2LCDdisplay is a very fundamental module that is often included into many different devices and circuits. The semodules ar epreferable over multi-segment LEDs with seven segments and additional segments. The explanations are that LCDs

areinexpensive, readily programmable, and have no restrictions fo rdisplaying unique and even bespoke characters, animations, and other features.

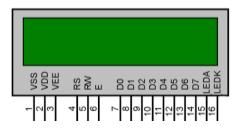


Figure2:LCDDisplay

C. MEMS, or microelectro-mechanical System

Micro Electro-Mechanical System, or MEMS, is a chipbasedtechnology thatusescapacitive sensorsmade of asuspended mass between two plates. This hanging materialcauses an electrical potential difference when the sensor istilted. A change in capacitance is then used to measure the difference that was generated.

International Journal of Scientific Research and Engineering Development--- Volume 6 Issue 3, May-June 2023

Microstructures ELECTRONICS Microelectronics

> Figure3:MEMSAcceleromet er

IV. EVALUATION DATASETS AND RESULTS




Figure4:Experimental Setup when load devices are in normal condition

Available at <u>www.ijsred.com</u>

"FAN ON"





Figure6:When MEMS is tilted South side direction, based on the gesture "FAN OFF"






Figure5:When MEMS is tilted North side direction, based on the gesture

Figure7:When MEMS is tilted East side direction, based on the gesture "LIGHT ON




Figure 8: When MEMS is tilted West side direction, based on the gesture "LIGHT OFF"

International Journal of Scientific Research and Engineering Development--- Volume 6 Issue 3, May-June 2023

Available at www.ijsred.com

CONCLUSION

The project has been developed with ease of use and accessibility in mind. The gesture controlled system provides an easy mechanism for people, especially people with special challenges, illness, old age etc. Using MEMS technology, the system is gesture controlled.

REFERENCES

[1] Michael (March 2008). "Development guidelines for dependable real-time embedded systems". 2008 IEEE/ACS International Conference on Computer Systems and Applications: 1032–1039. doi:10.1109/AICCSA.2008.4493674. ISBN 978-1-4244-1967-8. S2CID 14163138.

[2] Adeel Ahmed, Ibrahim Siddiqui, Muhammad MujtabaKhan, "IP network based home automation system using AVR microcontroller", 11-12 April 2016,(23 June 2016,IEEE).

[3] D.VijendraBabu, Dipeshwar Kumar Yadav, Niteshwar Kumar Yadav, Vivek Kumar Verma, "MEMS based smart and secure home automation system with multiway control and monitoring facility using smart phone", International conference on recent advancement in mechanical engineering and technology,(ICRAMET"15), ISSN:0974-2115.

[4] DhirajSunehra, VemulaTejaswi, "Implementation of speed based home automation system using Bluetooth and GSM", Int conference on signal processing, communication, power and embedded system(SCOPES)-2016.

[5] DhH. ElKamchouchi, Ahmed ElShafee, "Design and Prototype Implementation of SMS Based Home Automation System", 2012 IEEE, International conference on electronics design, system and application (ICEDSA).

[6] Proof. Vishal V. Pande, Nikita S.Ubale, Darshana P. Masurkar, Nikita R. Ingole,Pragati P. Mane, "Hand Gesture Based Wheelchair Movement Control for Disabled Person Using MEMS", Int. Journal of Engineering Research and Applications ISSN : 22489622, Vol. 4, Issue 4(Version 4), April 2014.

[7] R. piyare, M.Tazil, "Bluetooth based home automation system using cell phone", 2011 IEEE 15th International symposium on consumer Electronics. [8] Shashank H, PradyathHehde, "MEMS based device for physically challenged", Proceedings of 10th IRF International Conference, 04th October2014, Bengaluru, India, ISBN: 978-93-84209-56-8.

[9] Amarasinghe, R., Dao, D.V., Toriyama, T., et al.(2007) Development of Miniaturized 6- AxisAccelerometer Utilizing Piezoresistive Sensing

HAND MOVEMENT OR DIRECTION	LOADOPEARATION
UP	LOAD 1 ON (FAN ON)
DOWN	LOAD 1 OFF (FAN OFF)
RIGHT	LOAD 2 ON (LIGHT ON)
LEFT	LOAD 3 OFF (LIGHT OFF)

Elements. Sensors and Actuators A: Physicies from 310-320.

https://doi.org/10.1016/j.sna.2006.05.044

[10] Tsai, M.H., Liu, Y.C., Sun, C.M., et al. (2010) A CMOS-MEMS Accelerometer with Tri- Axis Sensing Electrodes Arrays. Procedia Engineering, 5, 1083-1086.<u>https://doi.org/10.1016/j.proeng.2010.09.298</u>